INDIA ECONOMICS

TRADE

Sharp acceleration in imports

India's trade deficit expanded to US\$ 15.7bn in Dec'20 from US\$ 9.9bn in Nov'20 as imports bounced back by 7.6% (26-month high), led by gold imports. Non-oil-non-gold imports too improved to a 26-month high at 7.9% in Dec'20 led by electronics and edible oils. Exports fell by only 0.8%. Pharma and chemical exports held-up. Exports are likely to see gradual recovery as lockdowns are lifted in most parts of world. Imports will continue to inch up as domestic activity improves. Foreign inflows and weak US\$ will support INR.

Exports recovering: Preliminary data shows that contraction in export growth eased sharply to only 0.8% in Dec'20 compared with a drop of 8.7% in Nov'20. The improvement was led by uptick in pharma products (17.4% versus 11.1% in Nov'20), chemicals (10.7% versus drop of 8.1%) and electronic goods (16.4% versus 1%). Exports of gems and jewellery also rose. However, textile (15.1% drop) and oil (40.5% drop) exports fell the most, dragging the headline print down. Exports declined by 4.8% in Q3FY21 compared with 5.3% decline in Q2 and 15.5% dip in FYTD21.

Imports rise sharply: India's imports rose by 7.6% in Dec'20 (US\$ 42.6bn), highest pace in 26-months, after contracting by 13.5% in Nov'20. This was led by 81.8% jump in gold imports versus 2.6% in Nov'20. Oil imports contracted at a slower pace of 10.3% versus a decline of 43.4% in Nov'20 led by higher oil prices (14.2% MoM increase in Dec'20). Non-oil-non-gold imports rose at the fastest pace since Oct'18 at 7.9% compared with a decline of 1.7% in Nov'20. The increase in non-oil-non-gold imports was broad-based and coincides with a recovery domestic in economic activity. Electronics (20.9%) and vegetable oils (43.5%) saw the highest increase. On the other hand, imports of transport equipment declined by 32.1% suggesting continued weakness in capital imports.

Trade deficit expands: India's trade deficit rose to an 18-month high of US\$ 15.7bn in Dec'20 from US\$ 9.9bnin Nov'20. With a drop in Covid-19 cases domestically (0.78mn monthly increase in Dec'20 versus 1.2mn in Nov'20) and the consequent improvement in domestic economic activity, imports picked up. This trend is likely to continue even in Q4FY21. However, India's external position continues to remain comfortable as trade deficit in FYTD21 at US\$ 58.4bn is much lower than US\$ 125.9bn in FYTD20. Apart from this, buoyant foreign inflows as well as stable services and transfer receipts are also supportive of INR.



02 January 2021

Sameer Narang

+91 22 6698 5713 chief.economist@bankofbaroda.com

Aditi Gupta aditi.gupta3@bankofbaroda.com

Sonal Badhan

sonal.badhan@bankofbaroda.com

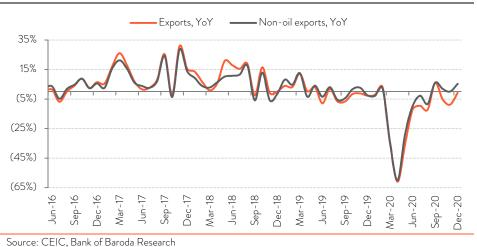
KEY HIGHLIGHTS

- Exports contract by 0.8% in Dec'20 compared with a decline of 8.7% in Nov'20.
- Imports increase by 7.6% in Dec'20 versus a decline of 13.5% in Nov'20.
- Trade deficit rises to US\$ 15.7bn in Dec'20 from US\$ 9.9bn in Nov'20.





FIG 1 - EXPORTS SHOW IMPROVEMENT



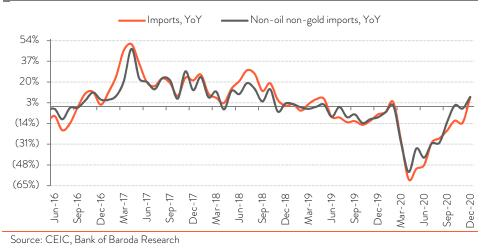
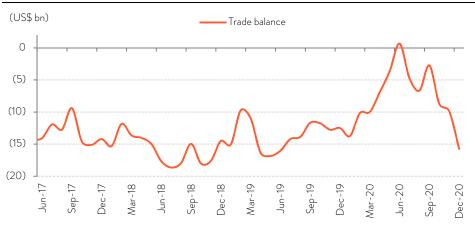


FIG 2 – IMPORTS RISE SHARPLY TO A 26-MONTH HIGH

FIG 3 – TRADE DEFICIT EXPANDS



Source: CEIC, Bank of Baroda Research



Disclaimer

The views expressed in this research note are personal views of the author(s) and do not necessarily reflect the views of Bank of Baroda. Nothing contained in this publication shall constitute or be deemed to constitute an offer to sell/ purchase or as an invitation or solicitation to do so for any securities of any entity. Bank of Baroda and/ or its Affiliates and its subsidiaries make no representation as to the accuracy; completeness or reliability of any information contained herein or otherwise provided and hereby disclaim any liability with regard to the same. Bank of Baroda Group or its officers, employees, personnel, directors may be associated in a commercial or personal capacity or may have a commercial interest including as proprietary traders in or with the securities and/ or companies or issues or matters as contained in this publication and such commercial capacity or interest whether or not differing with or conflicting with this publication, shall not make or render Bank of Baroda Group liable in any manner whatsoever & Bank of Baroda Group or any of its officers, employees, personnel, directors shall not be liable for any loss, damage, liability whatsoever for any direct or indirect loss arising from the use or access of any information that may be displayed in this publication from time to time.

Visit us at www.bankofbaroda.in



For further details about this publication, please contact:

Economics Research Department

Bank of Baroda +91 22 6698 5713 chief.economist@bankofbaroda.com